Features

- 0 -10V Dimmable (Compatible with Passive Dimmers)
- **Constant Current Output** .
- **High Efficiency** •
- Active Power Factor Correction •
- All-Around Protection: OLP, SCP and Open Lamp Protection
- Class 2 & SELV Output •



Description

The LUC-012SxxxDSM(SSM) series operates from a 90 ~ 305 Vac input range. They are designed to be highly efficient and reliable. Features include open lamp, short circuit and over load protections.

Models

Output Current	Input Voltage Range(1)	Output Voltage Range	Max. Output Power	Typical Efficiency (2)	Power Factor (2)	Model Number(3)
350 mA	90 ~ 305 Vac	17 ~ 34 Vdc	12 W	81%	0.94	LUC-012S035DSM(SSM)
500 mA	90 ~ 305 Vac	12 ~ 24 Vdc	12 W	80%	0.94	LUC-012S050DSM(SSM)
700 mA	90 ~ 305 Vac	9 ~ 17 Vdc	12 W	80%	0.94	LUC-012S070DSM(SSM)

Notes: (1) UL, FCC certified input voltage range: 100-277Vac; other certified input voltage range except UL, FCC: 100-240Vac.

(2) Measured at a 220 Vac input with a full load.

(3) Class 2 output.

Input Specifications

Parameter	Min.	Тур.	Max.	Notes
Input Voltage	90 Vac	-	305 Vac	
Input Frequency	47 Hz	-	63 Hz	
Leekege Current	-	-	0.75 MIU	UL8750; 277Vac/ 60Hz
Leakage Current	-	-	0.70 mA	IEC60598-1; 240Vac/ 60Hz
Input AC Current	-	-	0.18 A	Measured at full load and 120 Vac input
Inrush Current(I ² t)	-	-	0.015 A ² s	At 220Vac input, 25℃ cold start, duration= 136 µs, 10%lpk-10%lpk. See Inrush Current Waveform for the details.
Power Factor	0.90	-	-	At 100-277Vac, 100%load
THD	-	-	20%	At 100-277Vac, 75%-100%load (9~12W)

LUC-012SxxxDSM(SSM) Rev. K

Output Specifications

Parameter	Min.	Тур.	Max.	Notes
Output Current Tolerance	-5%lo	-	5%lo	
Output Current Ripple	-	-	30%lo	At full load condition.
No Load Output Voltage: $I_O = 350 \text{ mA}$ $I_O = 500 \text{ mA}$ $I_O = 700 \text{ mA}$	- -	- - -	38V 28V 21V	
Startup Overshoot Current	-	-	10%lo	At full load condition.
Line Regulation	-	-	±1.0%	Measured at 100~277Vac input, 100%load
Load Regulation	-	-	±3.0%	Measured at 100~277Vac input
Turn on Dolou Timo	-	0.4 s	0.75 s	Measured at 120Vac input, 75%-100%load
Turn-on Delay Time	-	0.3 s	0.5 s	Measured at 220Vac input, 75%-100%load
Temperature Coefficient of lomax	-	0.03%/°C	-	Case temperature = 0°C ~Tc max

Note: All specifications are tested by YW-PWH01 and typical at 25°C unless otherwise stated.

General Specifications

Parameter	Min.	Тур.	Max.	Notes
Efficiency at 120 Vac input: $I_0 = 350 \text{ mA}$ $I_0 = 500 \text{ mA}$ $I_0 = 700 \text{ mA}$	79% 78% 78%	80% 79% 79%	- - -	Measured at full load and steady-state temperature in 25℃ ambient.
Efficiency at 220 Vac input: $I_0 = 350 \text{ mA}$ $I_0 = 500 \text{ mA}$ $I_0 = 700 \text{ mA}$	80% 79% 79%	81% 80% 80%	- - -	Measured at full load and steady-state temperature in 25° C ambient.
Efficiency at 277 Vac input: $I_0 = 350 \text{ mA}$ $I_0 = 500 \text{ mA}$ $I_0 = 700 \text{ mA}$	79% 78% 78%	80% 79% 79%	- - -	Measured at full load and steady-state temperature in 25 $\ensuremath{\mathbb{C}}$ ambient.
No Load Power Dissipation	-	-	3 W	
MTBF	-	459,300 Hours	-	Measured at 120Vac input, 80%load and 25°C ambient temperature (MIL-HDBK-217F)
Lifetime	-	90,000 Hours	-	Measured at 120Vac input, 80%load; Case temperature=60°C @ Tc point. See life time vs. Tc curve for the details
Operating Case Temperature for Safety Tc_s	-20 ℃	-	+85 ℃	
Operating Case Temperature for Warranty Tc_w	-20 ℃	-	+70 ℃	Humidity: 10% RH to 90% RH, No Condensation
Storage Temperature	-30 ℃	-	+85 ℃	Humidity: 5% RH to 90% RH, No Condensation

Specifications are subject to changes without notice.

General Specifications (Continued)

Parameter	Min.	Тур.	Max.	Notes
Dimensions Inches (L × W × H) Millimeters (L × W × H)	-	.29 ×1.64 × 1.0 3.5 × 41.5 × 25		
Net Weight	-	160 g	-	

Note: All specifications are tested by YW-PWH01 and typical at 25°C unless otherwise stated.

Dimming Specifications

Parameter	Min.	Тур.	Max.	Notes
Absolute Maximum Voltage on the 0~10V Wire	-2 V	-	15 V	
0~10V Wire Current Sourcing Capability	0 μΑ	200 µA	250 µA	
Dimming Output Range	10%lomax	-	100%lomax	
Recommended Dimming Input Range	0 V	-	10 V	

Safety & EMC Compliance

Safety Category	Standard
UL/CUL	UL 8750,UL 1310,CAN/CSA-C22.2 No. 250.13,CAN/CSA-C22.2 No. 223-M91
CE	EN 61347-1, EN61347-2-13
кs	KS C 7655
EMI Standards	Notes
EN 55015 ⁽¹⁾ /CISPR15	Conducted Emission Test & Radiated Emission
EN 61000-3-2	Harmonic Current Emissions Class C
EN 61000-3-3	Voltage Fluctuations & Flicker
	ANSI C63.4 Class B
FCC Part 15 ⁽¹⁾	This device complies with Part 15 of the FCC Rules. Operation is subject to the following two conditions: [1] this device may not cause harmful interference, and [2] this device must accept any interference received, including interference that may cause undesired operation.
EMS Standards	Notes
EN 61000-4-2	Electrostatic Discharge (ESD): 8 kV air discharge, 4 kV contact discharge Level 3, Criteria A
EN 61000-4-3	Radio-Frequency Electromagnetic Field Susceptibility Test-RS Level 3, Criteria A

3/9

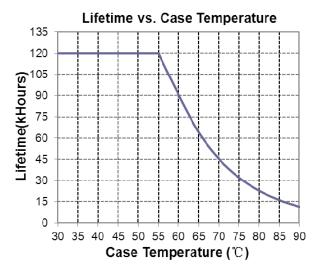
LUC-012SxxxDSM(SSM) Rev. K

Safety & EMC Compliance (Continued)

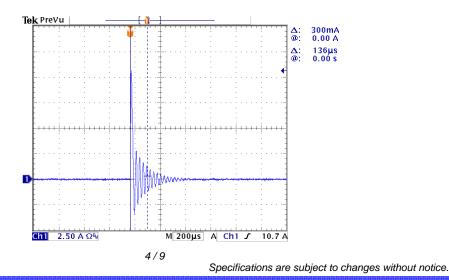
EMS Standards	Notes
EN 61000-4-4	Electrical Fast Transient / Burst-EFT
EN 61000-4-5	Surge Immunity Test: AC Power Line: Line to Line 1 kV
EN 61000-4-6	Conducted Radio Frequency Disturbances Test-CS Level 3, Criteria A
EN 61000-4-8	Power Frequency Magnetic Field Test 3A/m , Criteria A
EN 61000-4-11	Voltage Dips Criteria B
EN 61547	Electromagnetic Immunity Requirements Applies to Lighting Equipment

Note: (1) This LED driver meets the EMI specifications above, but EMI performance of a luminaire that contains it depends also on the other devices connected to the driver and on the fixture itself.

Lifetime vs. Case Temperature



Inrush Current Waveform



Fax: 86-571-86601139

LUC-012SxxxDSM(SSM) Rev. K

12W Constant Current IP20 Driver

120Vac

-220Vac

-277Vac

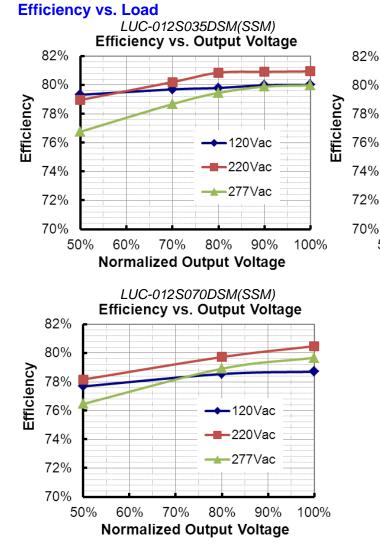
90%

100%

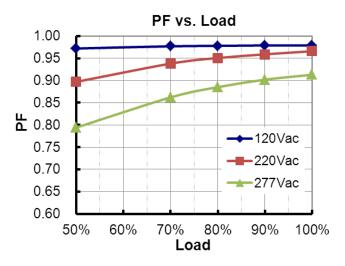
80%

LUC-012S050DSM(SSM)

Efficiency vs. Output Voltage



Power Factor



50%

60%

70%

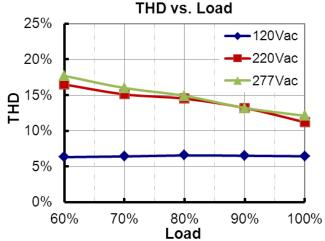
Normalized Output Voltage



www.inventronics-co.com

LUC-012SxxxDSM(SSM) Rev. K

Total Harmonic Distortion



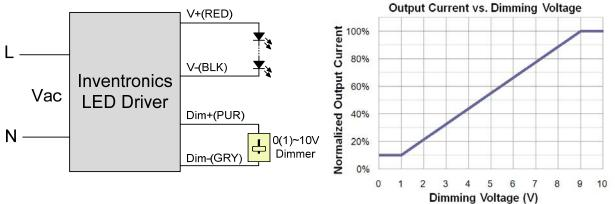
Protection Functions

Parameter	Notes
Short Circuit Protection	Auto Recovery. No damage shall occur when any output operating in a short circuit condition. The power supply shall be self-recovery when the fault condition is removed.

Dimming

• 0-10V Dimming

The dimmer control may be operated from either a dimmer or from an input signal of 0 - 10 Vdc. The recommended implementation is provided below.

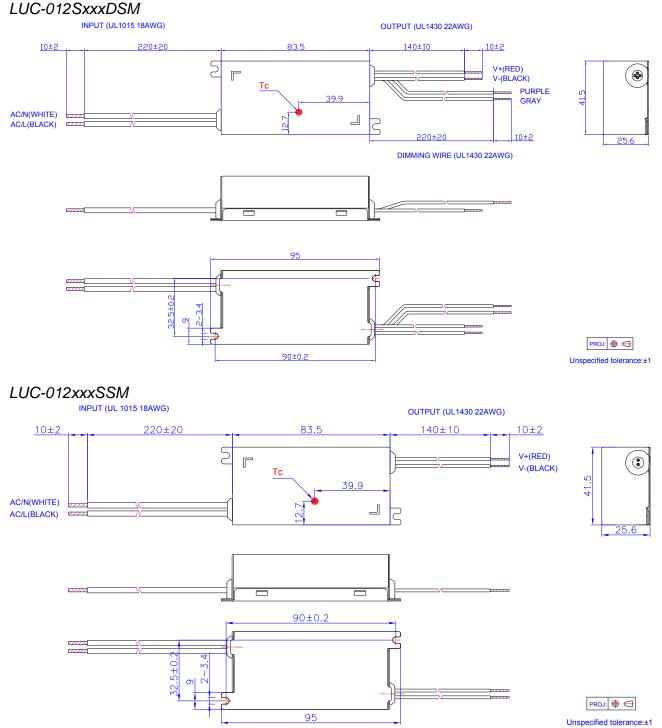


Note: If 0-10V dimming is not used, Dim + can be open.

Specifications are subject to changes without notice.

LUC-012SxxxDSM(SSM) Rev. K

Mechanical Outline



Our products comply with the European Directive 2011/65/EC, calling for the elimination of lead and other hazardous substances from electronic products.

www.inventronics-co.com

Specifications are subject to changes without notice.

LUC-012SxxxDSM(SSM) Rev. K

Revision History

Change	Devi	Description of Change					
Date	Rev.	Item	From	То			
2011-9-29	А	Datasheets Release	/	/			
2011-10-11	В	Derating Curve, Life time, PF, EFF Curve	/	Update			
2011-12-27	С	Derating Curve	/	Update			
2012-6-14	D	Startup Overshoot Current	20%	10%			
2012-7-17	Е	Max. Case Temperature	/	Updated			
		Inrush Current(I ² t)	/	Added			
		Min. PF	/	Added			
2012-8-29	F	Max. THD	/	Added			
		Temperature co-efficient	/	Added			
		Typical lifetime and MTBF	/	Added			
	G	Efficiency @220Vac	/	1% lower			
0040.00.00		Efficiency @277Vac	/	2% lower			
2013-02-20		Efficiency & PF Curve of other models	/	Added			
		THD Curve of all the models	/	Added			
2013-11-29	Н	Mechanical Outline	/	Updated			
2014-02-26	Ι	PF	0.9 Min At 100-277Vac, 90%-100%load	0.9 Min At 100-277Vac, 100%load			
		Leakage Current	/	Updated			
		Inrush Current(I ² t)	0.001 A ² s	0.015 A ² s			
		Turn-on Delay Time at 220 Vac	/	Added			
		Lifetime	63,500 Hours	90,000 Hours			
		Warranty Tc	/	Added			
2015-07-14	J	Environmental Specifications	/	Deleted			
		Net Weight	170g	150g			
		0~10V Wire Current Sourcing Capability Max.	200 uA	250 uA			
		Lifetime vs. Case Temperature Curve	/	Updated			
		Inrush Current Waveform	/	Added			
		THD Curve	/	Updated			
		CB certificate	/	Added			
2017-07-14	K	PSE certificate	/	Added			

Revision History (Continued)

Change	Rev.	Description of Change					
Date	Rev.	Item	From	То			
	к	KS certificate	/	Added			
		Notes of Line Regulation and Load Regulation	/	Updated			
		Turn-on Delay Time at 120Vac	Max.=1.0 s	Max.=0.75 s			
2017-07-14		Net Weight	150 g	160 g			
		Note of EMI Standard	1	Added			
		Dimensions Inches (L × W × H) Millimeters (L × W × H)		3.29 ×1.64 × 1.01 83.5 × 41.5 × 25.6			
		Mechanical Outline	/	Updated			

9/9